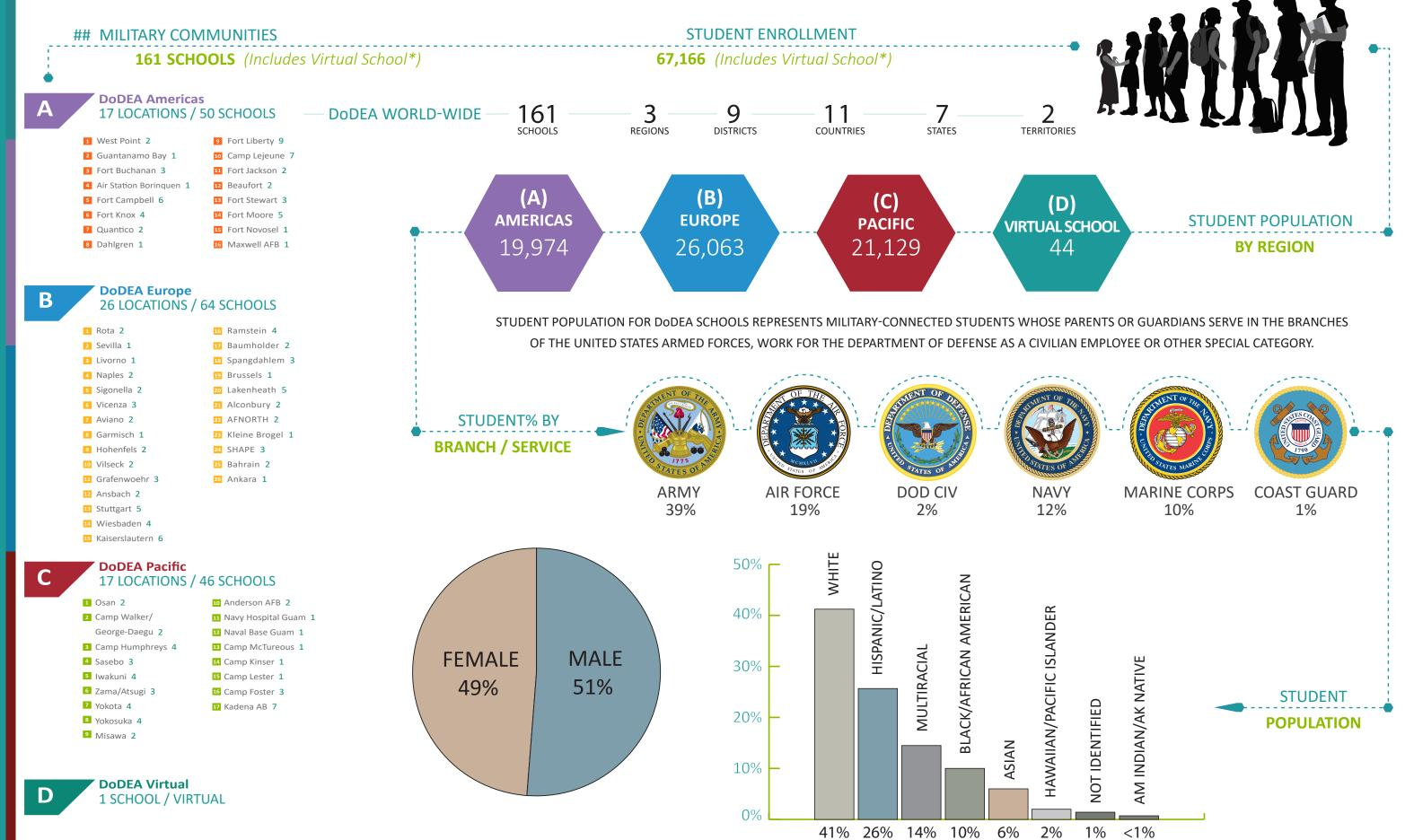
EXHIBIT 1



Case 1:25-cv-00637-PTG-IDD Document 10-3 Filed 05/07/25 Page 2 of 3 PageID#

EXCELLENCE IN EDUCATION FOR EVERY STUDENT, EVERY DAY, EVERYWHERE



Dodea College and Career ready programs are designed to ensure all

IN MULTIPLE SUBJECTS TO BE SUCCESSFUL IN THEIR FUTURE ENDEAVORS.

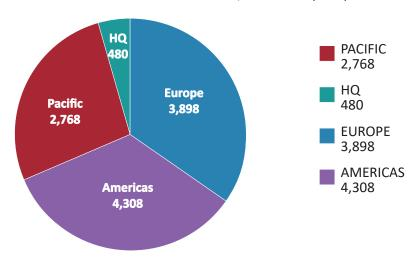
DoDEA COLLEGE AND CAREER READY STANDARDS:

HIGH SCHOOL GRADUATES HAVE THE KNOWLEDGE, SKILLS, HABITS AND DISPOSITIONS

DoDEA EMPLOYEES

11,454

THIS IS THE NUMBER OF FULL-TIME EQUIVALENTS (FTEs).



DoDEA SCHOOLS RECOGNIZED (1982 THROUGH 2024)

SINCE 1982, FIFTY FIVE DODEA SCHOOLS HAVE BEEN RECOGNIZED AS BLUE RIBBON SCHOOLS BY THE U.S. DEPARTMENT OF EDUCATION. THE AWARD IS BASED ON THEIR OVERALL ACADEMIC EXCELLENCE OR THEIR PROGRESS IN CLOSING ACHIEVEMENT GAPS AMONG STUDENT SUBGROUPS.



2024 BLUE RIBBON DoDEA SCHOOLS -

- 1) ALCONBURY ELEMENTARY SCHOOL (UNITED KINGDOM)
- 2) ROBINSON BARRACKS ELEMENTARY SCHOOL (GERMANY)
- 3) WEST POINT ELEMENTARY SCHOOL (NEW YORK, USA)

U.S. DEPARTMENT OF EDUCATION



SINCE 2015, **EIGHT DodeA SCHOOLS** HAVE BEEN RECOGNIZED AS GREEN RIBBON SCHOOLS BY THE U.S. DEPARTMENT OF EDUCATION. THE AWARD IS BASED ON EFFORTS TOWARDS 21ST CENTURY EXCELLENCE IN THREE ACHIEVEMENT AREAS:

- 1) REDUCED ENVIRONMENTAL IMPACTS AND COSTS
- 2) IMPROVED HEALTH AND WELLNESS, AND
- 3) EFFECTIVE ENVIRONMENTAL AND SUSTAINABILITY EDUCATION.

THE MOST RECENT GREEN RIBBON DODEA SCHOOL WINNER IS HUMPHREYS CENTRAL ELEMENTARY SCHOOL IN USAG HUMPHREYS, KOREA.

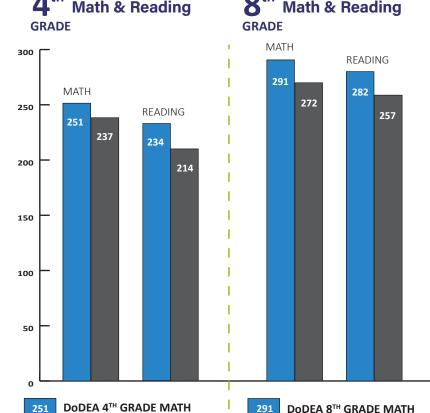
2024 AVERAGE SCORES FOR STATE/JURISDICTION AND NATION (PUBLIC)

NATIONAL ASSESSIMENT OF

EDUCATIONAL PROGRESS (NAEP)

Case 1:25-cv-00637-PTG-IDD Document 10-3 Filed 05/07/25

In 2024, the average score of fourth-grade and eighth-grade students in DoDEA for math and reading was higher than the average score for public school students in the nation.



Dodea 4TH Grade Math **NATIONAL AVERAGE**

DoDEA 4th grade math result is:

- lower than 0 states/jurisdictions
- higher than 51 other states/jurisdictions
- not significantly different than 0 other states/jurisdictions



DoDEA 4th grade reading result is:

- lower than 0 states/jurisdictions
- higher than 51 other states/jurisdictions - not significantly different than 0
- states/jurisdictions

states/jurisdictions 282 DoDEA 8TH GRADE READING

272 NATIONAL AVERAGE DoDEA 8th grade math result is:

lower than 0 states/jurisdictions

- higher than 51 other states/jurisdictions

- not significantly different than 0 other

257 NATIONAL AVERAGE

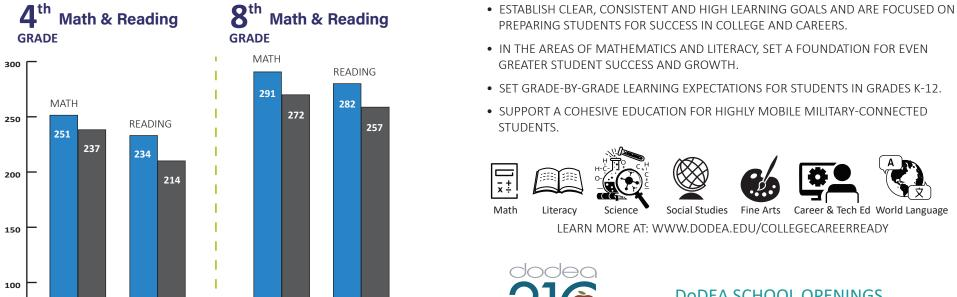
DoDEA 8th grade reading is:

- lower than 0 states/jurisdictions
- higher than 51 other states/jurisdictions
- not significantly different than 0 other states/jurisdictions

NOTE: The NAEP mathematics and reading scales range from 0 to 500. Statistical comparisons are calculated on the basis of unrounded scale scores or percentages. Read more about how to interpret NAEP results from the mathematics assessment at:

https://nces.ed.gov/nationsreportcard/mathematics/interpret_results.aspx

SOURCE: U.S. Department of Education, Institute of Education Sciences, National Center for Education Statistics, National Assessment of Educational Progress (NAEP), various years, 2000-2019 Mathematics Assessments.







DoDEA SCHOOL OPENINGS

2024-2025

LEARN MORE AT: WWW.DODEA.EDU/COLLEGECAREERREADY



